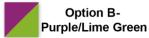
# Jukebox – Dubstep Lite











Option C-Green

#### A junior tower system comprising of:

- 2 x Square Tower (1.5m)
- Square Tower (1.9m)
- Square Tower (1.1m)
- 2 x Triangular Tower (1.9m)
- Slide (1.9m)
- Pole Slide (1.5m)
- Inverted Climber (1.9m)
- Climbing Wall (1.5m)
- Rope Ramp (1.1m)
- Trapeze Handles
- 5 x Blank Slotted Panels

- Net Tunnel
- Inclined Bridge
- Curved Bridge
- Inclined Net Pit
- Spiders Web
- Rope Weaver
- Spinner

## Code -QJBDUB006

### Age

5-12 years

# Materials

Laminated Timber

Compact Grade Laminate (CGL)

Galvanised or Painted Mild Steel

Nylon Steel Cored Rope Stainless Steel

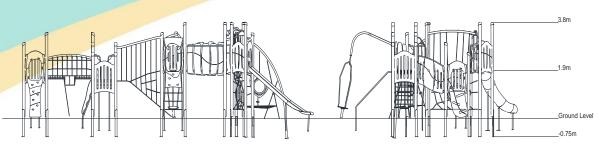
Stainless Stee Sawn Timber

Various Plastic Mouldings

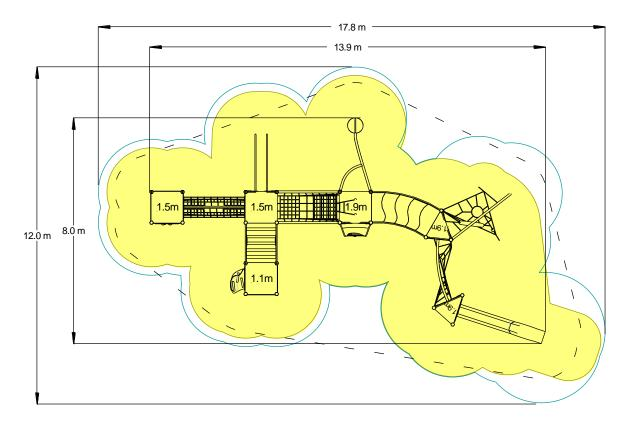
| Technical Information                                       |                        |                              |
|---|------------------------|------------------------------|
| Equipment Dimensions  |                        |                              |
| Length / Width / Height                                     | 13.9m x 8.0m x 3.8m    |                              |
| Surfacing and Area Required                                 |                        |                              |
| Recommended Minimum Space L/W/H                             | 17.8m x 12.8m x 5.0m   |                              |
| Max Gradient of Ground                                      | 1 in 50                |                              |
| Free Height of Fall   | 1.9m                   |                              |
| Impact Area   | 110.2m <sup>2</sup>    |                              |
| Synthetic Area (i.e. EPDM / Wetpour / Synthetic Grass etc.) | 118m²                  |                              |
| Loosefill at 250mm<br>(i.e. Bark / Cushionfall / Sand)      | 50m³                   |                              |
| Grasslok Tiles  | 145m²                  |                              |
| Installation Information                                    | Steel Ground Fixed     | Surface Fixed (if different) |
| Installation Time   | 2 Person(s) 22 Hour(s) |                              |
| Overall Weight  | 1904kg                 |                              |
| Heaviest Part   | 40kg                   |                              |
| Largest Part  | 2.4m x 1.0m x 0.6m     |                              |
| Longest Part  | 3.7m                   |                              |
| Concrete Required   | 2.4m³                  |                              |
| Certified to EN 1176  |                        |                              |













Click here for more information & downloads

